X Non-Injury Bicycle Crash Non-Injury <mark>\$~0</mark> Pedestrian Crash X Injury Bicycle Crash d d Injury Pedestrian Crash Fatal Bicycle Crash 0<sup>7</sup>0 Fatal

Pedestrian Crash

Traffic Signal



200 100 150 250 WHITMAN, REQUARDT & ASSOCIATES, LLF 801 South Caroline St., Baltimore, MD 2123 MATCH LINE A

MATCH LINE

Pedestrian and Bicycle Crashes SR 1 Nassau Bridge to Dewey Beach Southern Limit

Pedestrian Crash X Non-Injury **Bicycle Crash** <mark>dzo</mark> Non-Injury Pedestrian Crash X Injury Bicycle Crash <u>6</u> Injury Pedestrian Crash Fatal Bicycle Crash d o Fatal Traffic Signal 200 100 150 250 WHITMAN, REQUARDT & ASSOCIATES, LLF 801 South Caroline St., Baltimore, MD 2123



Pedestrian and Bicycle Crashes SR 1 Nassau Bridge to Dewey Beach Southern Limit

Pedestrian Crash X Non-Injury **Bicycle Crash** <mark>de o</mark> Non-Injury Pedestrian Crash X Injury Bicycle Crash <u>6</u> Injury Pedestrian Crash Fatal Bicycle Crash 050 Fatal Traffic Signal



 Feet

 0
 50
 100
 150
 200
 250

 WHITMAN, REQUARDT & ASSOCIATES, LLF
 WHITMAN, REQUARDT & ASSOCIATES, LLF

 801 South Caroline St., Baltimore, MD
 2123

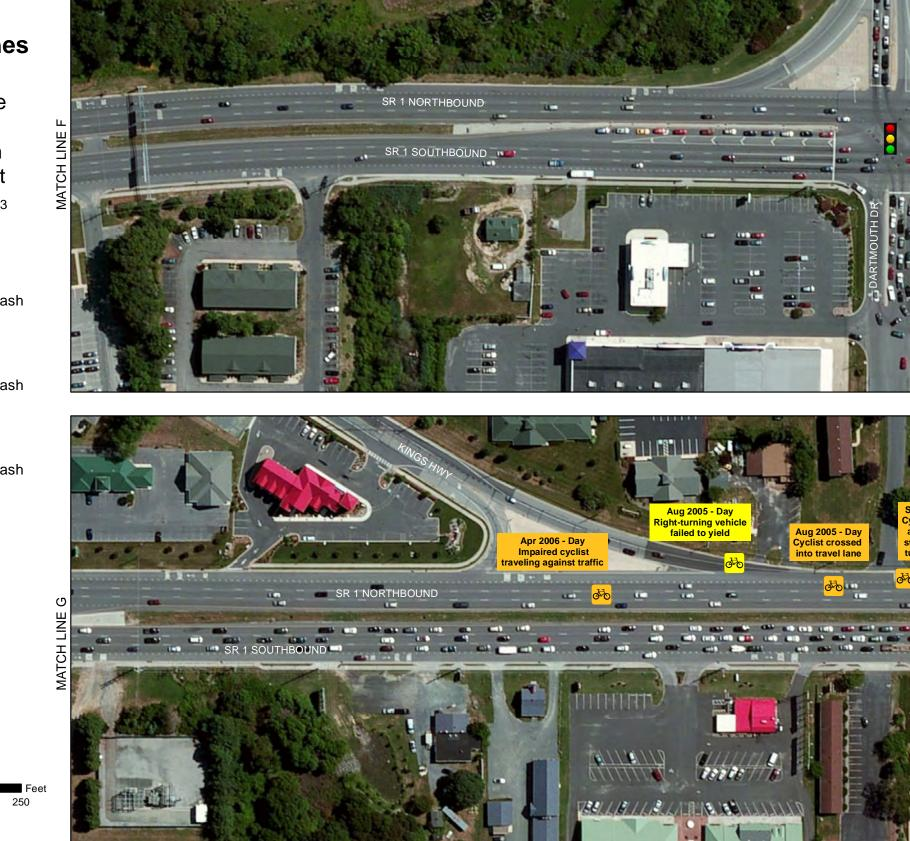


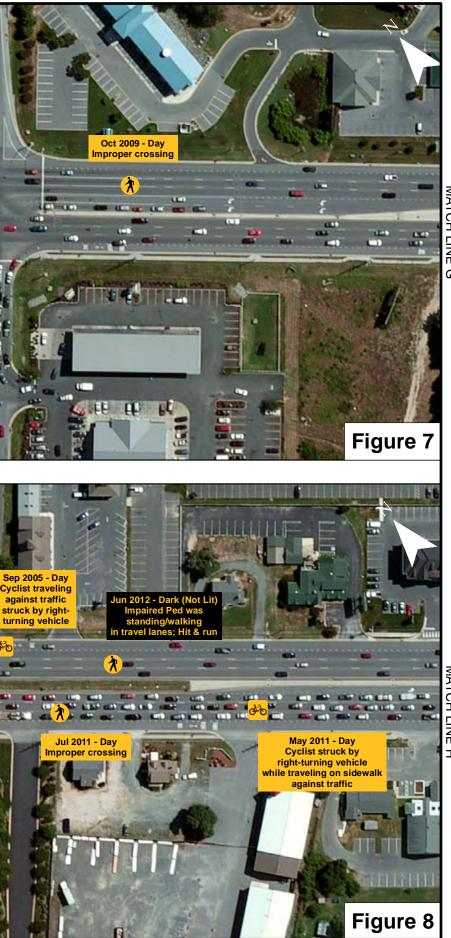
200

100

150

WHITMAN, REQUARDT & ASSOCIATES, LLF 801 South Caroline St., Baltimore, MD 2123





10.0

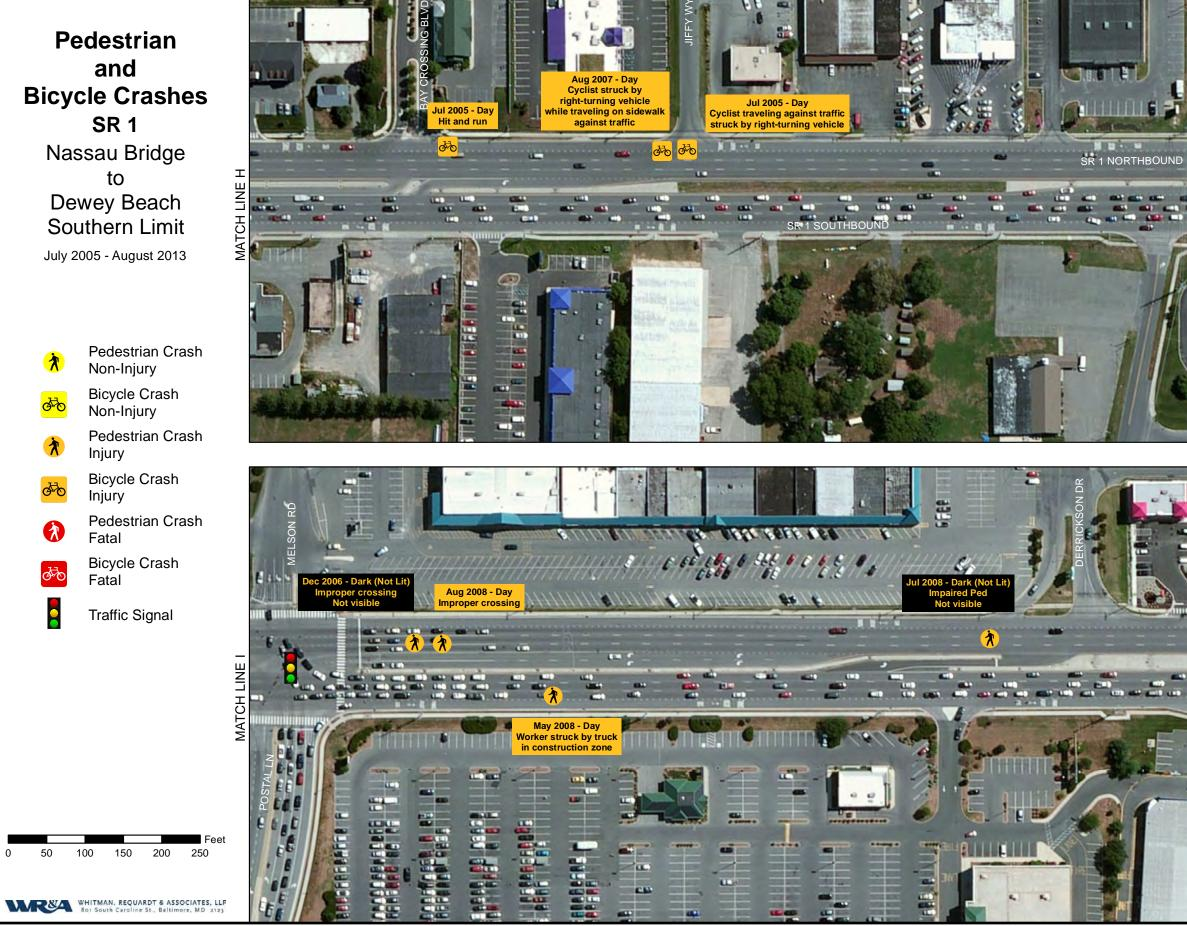
MATCH LINE G

MATCH LINE H

Pedestrian Crash X Non-Injury **Bicycle Crash** <mark>deo</mark> Non-Injury Pedestrian Crash X Injury Bicycle Crash <u>6</u> Injury Pedestrian Crash Fatal **Bicycle Crash** do Fatal 2 Traffic Signal

200

100





Pedestrian Crash X Non-Injury **Bicycle Crash** <mark>dzo</mark> Non-Injury Pedestrian Crash X Injury **Bicycle Crash** 0<sup>4</sup>0 Injury Pedestrian Crash Fatal **Bicycle Crash** d o Fatal Traffic Signal

100

150

200

250



MATCH LINE K

Pedestrian Crash X Non-Injury **Bicycle Crash** <mark>deo</mark> Non-Injury Pedestrian Crash X Injury Bicycle Crash 0<sup>4</sup>0 Injury Pedestrian Crash 

Fatal **Bicycle Crash** 050 Fatal

Traffic Signal

200

250

100

150

WHITMAN, REQUARDT & ASSOCIATES, LLF 801 South Caroline St., Baltimore, MD 2123



MATCH LINE M

MATCH LINE

Pedestrian Crash Ż Non-Injury Bicycle Crash de to Non-Injury Pedestrian Crash Ż Injury **Bicycle Crash** ক্র Injury Pedestrian Crash Fatal Bicycle Crash d o Fatal Traffic Signal

100

50

200

250

150



**IATCH** 

MATCH LINE P

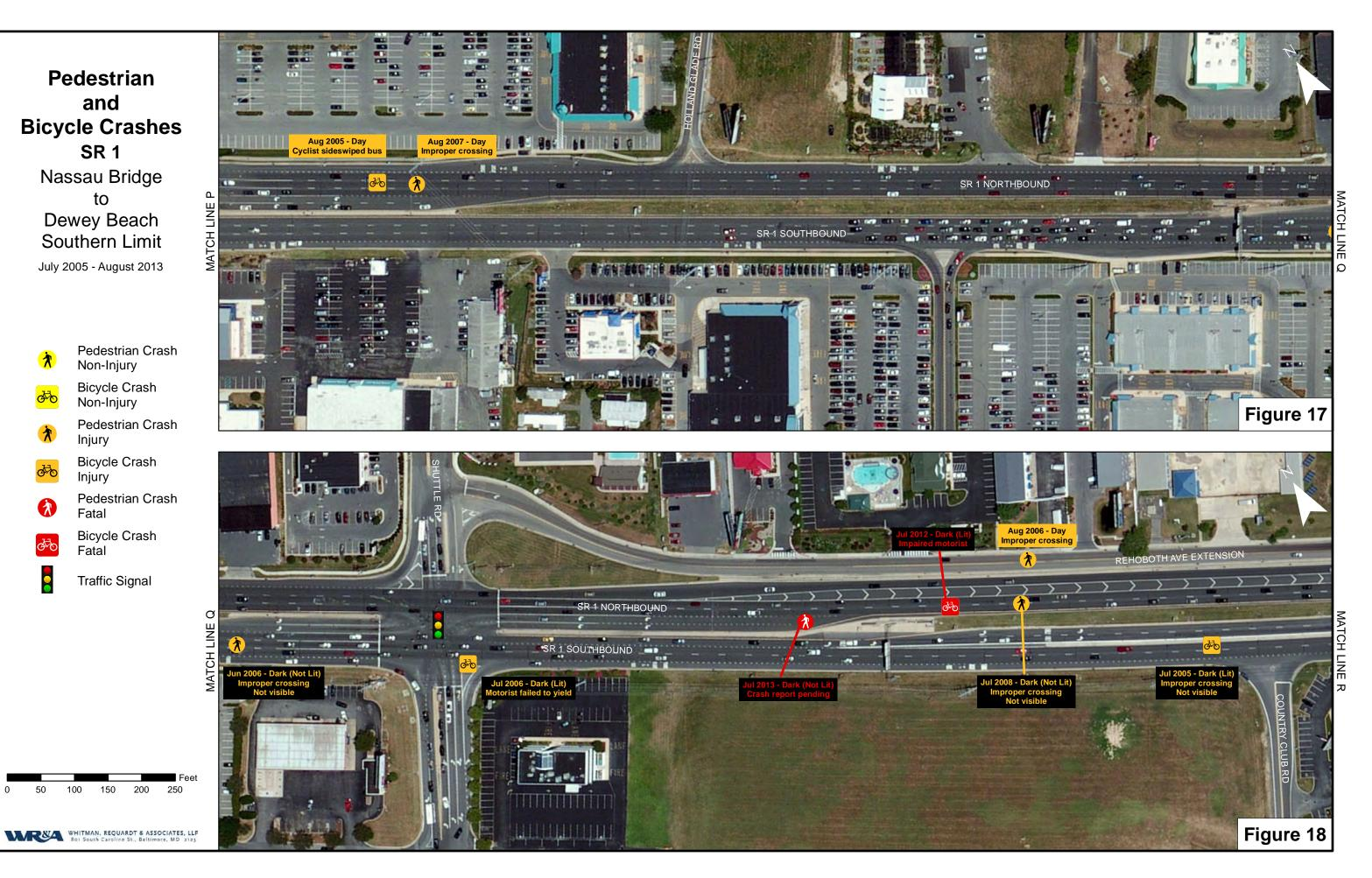
Pedestrian Crash X Non-Injury Bicycle Crash <mark>dzo</mark> Non-Injury Pedestrian Crash X Injury **Bicycle Crash** <u>6</u> Injury Pedestrian Crash Fatal **Bicycle Crash** 050 Fatal

Traffic Signal

200

150

100



**Pedestrian** and **Bicycle Crashes SR 1** Nassau Bridge to Dewey Beach Southern Limit

July 2005 - August 2013

Pedestrian Crash X Non-Injury Bicycle Crash <mark>dzo</mark> Non-Injury Pedestrian Crash X Injury **Bicycle Crash** 0<sup>4</sup>0 Injury Pedestrian Crash Fatal Bicycle Crash 050 Fatal Traffic Signal

100

200

250

150



MATCH LINE ŝ

MATCH LINE T

Pedestrian Crash X Non-Injury **Bicycle Crash** <mark>& 0</mark> Non-Injury Pedestrian Crash Ż Injury Bicycle Crash d d Injury Pedestrian Crash Fatal Bicycle Crash đ Fatal Traffic Signal





WHITMAN, REQUARDT & ASSOCIATES, LLF 801 South Caroline St., Baltimore, MD 2123

150

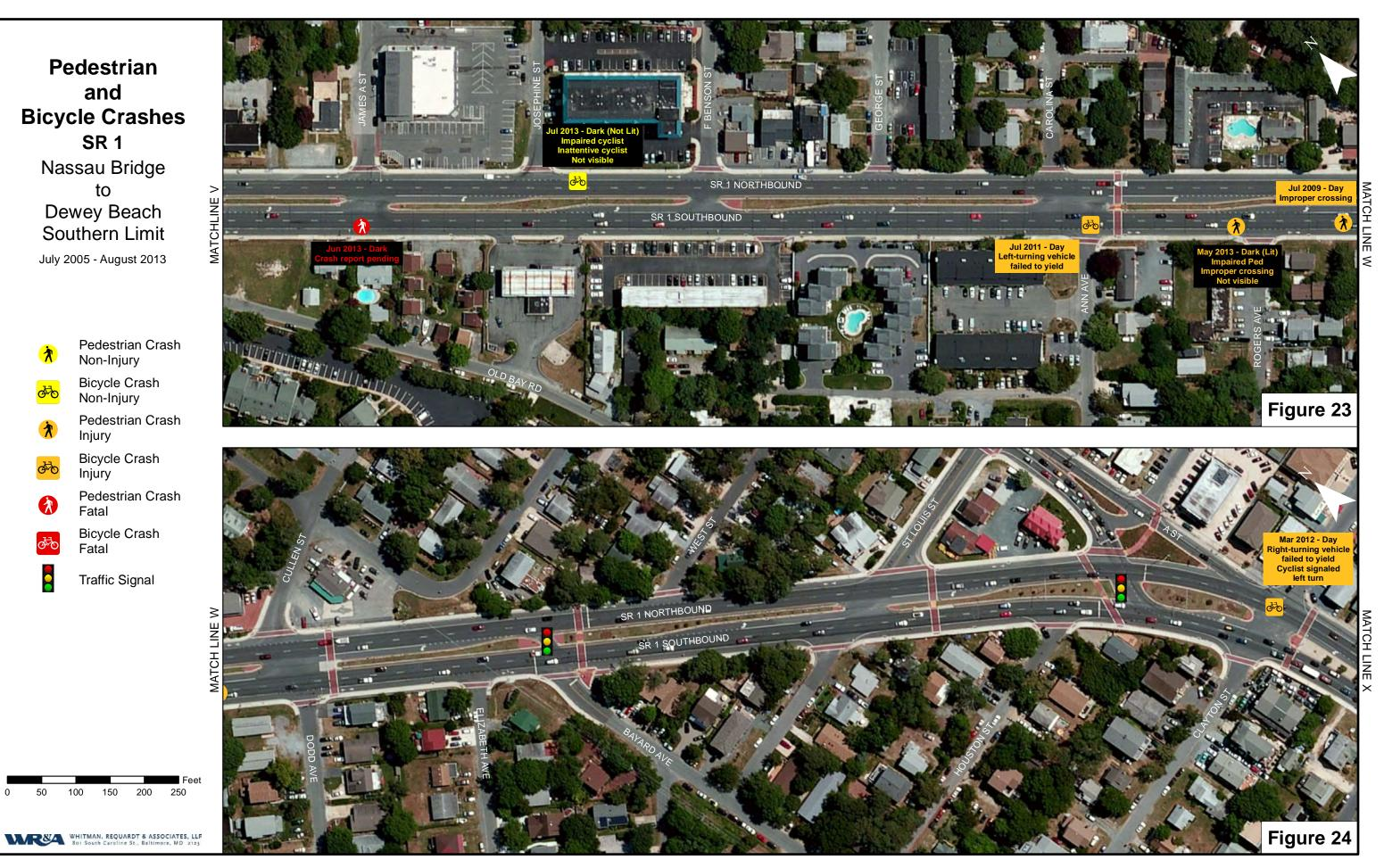
100

Fee

Pedestrian Crash X Non-Injury Bicycle Crash Non-Injury <mark>deo</mark> Pedestrian Crash X Injury Bicycle Crash <u>6</u> Injury Pedestrian Crash Fatal Bicycle Crash d o Fatal Traffic Signal

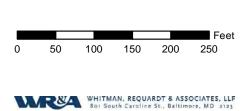
100

200



Pedestrian Crash X Non-Injury Bicycle Crash <mark>dzo</mark> Non-Injury Pedestrian Crash X Injury Bicycle Crash <del>6</del>60 Injury Pedestrian Crash Fatal **Bicycle Crash** d o Fatal 

Traffic Signal







MATCH LINE Y

MATCH LINE Z

Pedestrian Crash Non-Injury X Bicycle Crash Non-Injury ক্র Pedestrian Crash X Injury Bicycle Crash <mark>%</mark> Injury Pedestrian Crash Fatal Bicycle Crash d d Fatal Traffic Signal





MATCH LINE AA

END PROJECT